

Manufacturer's Declaration

VDE Application rule 2510-2:2015-09 Stationary electrical energy storage systems for connection to the low voltage network

SUNGROW hereby confirms that the following energy storage systems comply with VDE-AR-E 2510-2:2015-09.

SH5.0RT

SH6.0RT

SH8.0RT

SH10RT

Hefei. China, 2020-08-13 SUNGROW POWER SUPPLY Johnny Zhang

Johnny. Zhang System Solution Center

Energy storage system with SH5.0/6.0/8.0/10RT

The energy storage system for self-consumption optimization under an on-grid system consists of the following components:

- SH5.0/6.0/8.0/10RT
- SUNGROW Smart Energy Meter
- Battery (Approved Li-ion battery (see www.sungrowpower.com)

The energy storage system for self-consumption optimization under an on-grid or islanding system consists of the following components:

- SH5.0/6.0/8.0/10RT
- SUNGROW Smart Energy Meter
- Battery (Approved Li-ion battery (see www.sungrowpower.com)
- Backup Box (If necessary)

The energy storage system under an islanding system consists of the following components:

- SH5.0/6.0/8.0/10RT
- Battery (Approved Li-ion battery (see www.sungrowpower.com)

Information about VDE-AR-E 2510-2:2015-09 Appendix A Functions for Network Replacement Operation/ Island Network Operation

A.1 Overload and short-circuit power supply

Maximum overload current (effective value):

• SH5.0RT: 7.3 A

• SH6.0RT: 8.7 A

• SH8.0RT: 12.1 A

• SH10RT: 15.2 A

Maximum overload power supply:

Off-grid: 1.2 times overload power supply for maximum five minute

On-grid: Immediate shutdown in case of overload

Short-circuit current:

Maximum short-circuit peak current: 202 A

• Duration until shutdown in case of exceedance 202 A peak (short circuit): 13 ms.

A.2 Voltage limitation

Voltage against earth during short-circuit power supply: <20 V

A.3 Island network in island network storage system

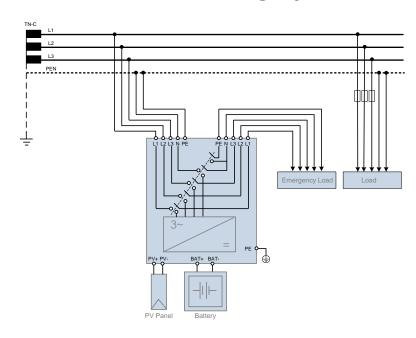


Fig-1 TN-C System

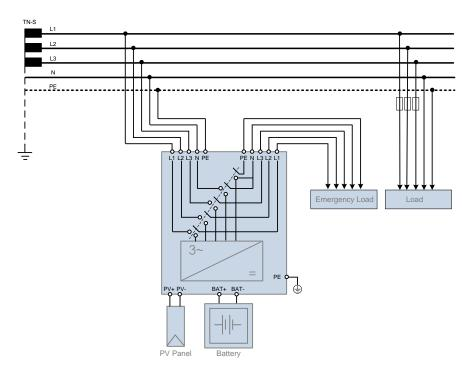


Fig-2 TN-S System

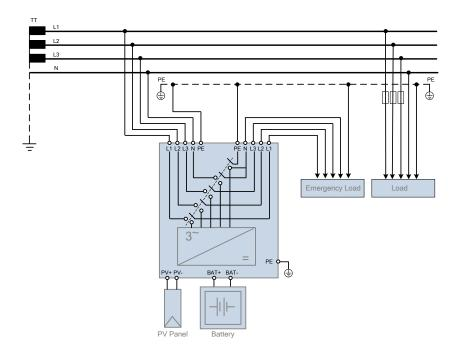


Fig-2 TT System

The island storage system (consisting of the components: hybrid inverter, PV panel, battery, emergency load, load) shall be constructed in accordance with the above wiring diagram, complying with local rules and standards:

Measures to ensure one-fault safety in the battery inverter:

- Isolation monitoring of battery voltage
- N-PE connection monitoring
- Island

Short-term electricity supply for the island network:

- SH5.0RT: 14.4 A for 10 s
- SH6.0RT: 14.4 A for 10 s
- SH8.0RT: 17.3 A for 5 mins
- SH10RT: 17.3 A for 5 mins

Permanent electricity supply for the island network:

- SH5.0RT: 7.2 A
- SH6.0RT: 8.6 A
- SH8.0RT: 11.5 A
- SH10RT: 14.4 A